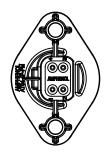


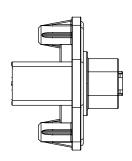


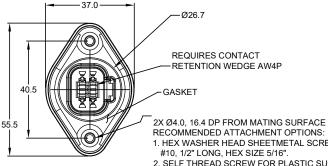


STRAIN RELIEF

	REVISIONS						
REV ECO DESCRIPTION DATE BY					APPR		
A1	-	RELEASED CHARTED DRAWING	23MAR18	JAH	-		







RECOMMENDED ATTACHMENT OPTIONS: 1. HEX WASHER HEAD SHEETMETAL SCREW, #10, 1/2" LONG, HEX SIZE 5/16". 2. SELF THREAD SCREW FOR PLASTIC SUCH AS ST 4.8

### NOTES: UNLESS OTHERWISE SPECIFIED

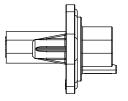
#### 1. MATERIAL:

HOUSING: THERMOPLASTIC; COLOR: BLACK END CAP: THERMOPLASTIC; COLOR: BLACK STRAIN RELIEF CAP: THERMOPLASTIC; COLOR: BLACK SEALS: SILICONE RUBBER; COLOR: RED

2. MODIFICATIONS: FLANGE, GASKET, END CAP (OPT), STRAIN RELIEF CAP (OPT), REDUCED DIAMETER SEAL (OPT).

## 3. SPECIFICATIONS:

- 3.1 CURRENT RATING: 13 AMPS
- 3.2 OPERATING TEMPERATURE: -55°C TO +125°C
- 3.3 DIELECTRIC WITHSTANDING VOLTAGE: LESS THAN 2 MILLIAMPS CURRENT LEAKAGE @ 1500 VOLTS AC.
- 3.4 INSULATION RESISTANCE: 1000 MEGOHMS MIN @ 25°C.
- 3.5 MOISTURE RESISTANCE: IP67 ( MATED CONDITION )
- 3.6 MATING CYCLE DURABILITY: 100 CYCLES
- 3.7 RoHS COMPLIANT
- 4. MATING PART: AT06-4S\* PLUG ( \* = MODIFICATIONS )
- 5. ALL DIMENSIONS ARE FOR REFERENCE USE ONLY.



Λ							
′6∖	CONTACT	SIZE AND	REAR	SEAL	WIRE	RANGE	Ŀ

#### REDUCED DIAMETER SEAL:

CONTACT	MIN. INSUL	MAX. INSUL	TYPICAL
SIZE	O.D.	O.D.	WIRE RANGE
16 1.35 mm (.053 in)		3.05 mm (.120 in)	

#### STANDARD SEAL:

CONTACT	MIN. INSUL	MAX. INSUL	TYPICAL
SIZE	O.D.	O.D.	WIRE RANGE
16	2.24 mm (.088 in)	3.68 mm (.145 in)	14 - 20 AWG

MODIFICATIONS						
PART NUMBER	SEAL	END CAP	STRAIN RELIEF			
AT04-4P-PM11	STANDARD	NO	NO			
AT04-4P-PM12	REDUCED DIA.	NO	NO			
AT04-4P-PM13	STANDARD	YES	NO			
AT04-4P-PM14	REDUCED DIA.	YES	NO			
AT04-4P-PM15	STANDARD	NO	YES			
AT04-4P-PM16	REDUCED DIA.	NO	YES			

	AT04-4	IP-PM1X						
	PART N	PART NUMBER			DESCRIPTION			ITEM
QUANTITY	MATERI			ERI	ALS LIS	T		
1) All dimensions	WISE SPECIFIED	SIG	NATURES	DATE	Λ.	mpha	nol	
2) Tolerances are a		DRAWN:	J. HEAD	23MAR18	Sine Systems - www.amphenol-sine.com 44724 Morley Drive			
2 PL DEC ±0.15 3 PL DEC ±0.08	Angles ±1°	CHECKED:						
3) Note reference	= <u>X</u>	ENGINEER:					200	
MATERIAL SPECIFICA	TIONS:	APPROVAL:			CI	linton Township, MI 480	J36	
		CUSTOMER:			_	PTACLE, 4 PIN, A	,	
			NG IS SUPPLIED IN ONLY, DESIG			W/FLANGE, GAS	SKET	
PROCESS SPECIFICATIONS:				В С-	AT04-4P-F	PM1X	A1	
NEXT ASS'Y:			IRING VARIATIO	NS.	SCALE: NO. 15		SHEET 1 OF	1

# **AT Series™** - Contact Size 16 Options

	Machined Contacts, Sockets & Pins					
Part Number	Part Number Description		AWG	Туре		
AT60-215-1631	Male Contact - Pin, Gold-plated	16	14	Machined		
AT62-209-1631	Female Contact - Socket, Gold-plated	16	14	Machined		
AT60-215-16141	Male Contact - Pin, Nickel-plated	16	14	Machined		
AT62-209-16141	Female Contact - Socket, Nickel-plated	16	14	Machined		
AT60-202-1631	Male Contact - Pin, Gold-plated	16	16-20	Machined		
AT62-201-1631	Female Contact - Socket, Gold-plated	16	16-20	Machined		
AT60-202-16141	Male Contact - Pin, Nickel-plated	16	16-20	Machined		
AT62-201-16141	Female Contact - Socket, Nickel-plated	16	16-20	Machined		
AT60-202-1631-22	Male Contact - Pin, Gold-plated	16	22-24	Machined		
AT62-201-1631-22	Female Contact - Socket, Gold-plated	16	22-24	Machined		
AT60-202-16141-22	Male Contact - Pin, Nickel-plated	16	22-24	Machined		
AT62-201-16141-22	Female Contact - Socket, Nickel-plated	16	22-24	Machined		

	Tooling - Machined Contacts				
Part	Part Number	Description			
	CA-5D12	Universal Hand Crimp Tool, Size 12/16/20 (Machined contacts only)			
3	CA-5E12	Pneumatic Crimp Tool, Size 12/16/20 (Machined contacts only)			

	Contact Removal Tools					
Part	Part Number	Description				
	ATRT-100	Used for removal of contacts for A Series™ products				
	AT11-310-1605	Contact Removal Tool, Plastic, Size 16				
	A114017	Sealing Plug, Size 16, White				

	Stamped & Formed Contacts, Sockets & Pins						
Part Number	Part Number Description			Type			
AT60-14-0144	Male Contact - Pin, Gold-plated	16	14-16	Stamped & Formed			
AT62-14-0144	Female Contact - Socket, Gold-plated	16	14-16	Stamped & Formed			
AT60-14-0122	Male Contact - Pin, Nickel-plated	16	14-16	Stamped & Formed			
AT62-14-0122	Female Contact - Socket, Nickel-plated	16	14-16	Stamped & Formed			
AT60-16-0144	Male Contact - Pin, Gold-plated	16	16-18	Stamped & Formed			
AT62-16-0144	Female Contact - Socket, Gold-plated	16	16-18	Stamped & Formed			
AT60-16-0122	Male Contact - Pin, Nickel-plated	16	16-18	Stamped & Formed			
AT62-16-0122	Female Contact - Socket, Nickel-plated	16	16-18	Stamped & Formed			
AT60-16-0644	Male Contact - Pin, Gold-plated	16	18-20	Stamped & Formed			
AT62-16-0644	Female Contact - Socket, Gold-plated	16	18-20	Stamped & Formed			
AT60-16-0622	Male Contact - Pin, Nickel-plated	16	18-20	Stamped & Formed			
AT62-16-0622	Female Contact - Socket, Nickel-plated	16	18-20	Stamped & Formed			
AT60-16-0844	Male Contact - Pin, Gold-plated	16	20-22	Stamped & Formed			
AT62-16-0844	Female Contact - Socket, Gold-plated	16	20-22	Stamped & Formed			
AT60-16-0822	Male Contact - Pin, Nickel-plated	16	20-22	Stamped & Formed			
AT62-16-0822	Female Contact - Socket, Nickel-plated	16	20-22	Stamped & Formed			

	Tooling - Stamped & Formed Contacts				
Part	Part Number	Description			
	MFX-3950	Crimp Die - Size 16, 18-20AWG (S&F contacts only)			
	MFX-3953	Crimp Die - Size 16, 16-18AWG (S&F contacts only)			
	MFX-3975	Crimp Die - Size 16, 14-16AWG (S&F contacts only)			
	MFX-3990	Crimp Die - Size 16, 20-22AWG (S&F contacts only)			
	ATT-16-00	Hand Crimp Tool - Size 16, 14-16AWG (S&F contacts only)			
	ATT-16-01	Hand Crimp Tool - Size 16, 18-20AWG (S&F contacts only)			
	ATT-1612-03	Hand Crimp Tool - Size 16, 20-22AWG (S&F contacts only)			

Amphenol Sine Systems 44724 Morley Drive Clinton Township, MI 48036 USA www.amphenol-sine.com 09/2021